SG-3081 Isolated Current Input / Output Module User's Manual

Introduction

The SG-3081 is a current input to voltage or current output signal conditioning module. It has 1000 VDC three-way isolation for input, output and power. And it also can change the input/output range via internal configuration switches.

The SG-3081 has an LED display to show whether the SG-3081 is functioning correctly and has two VRs (Zero, Span) to calibrate the input/output range accuracy.

The bandwidth of the SG-3081 is typically 1 kHz. It's easy to mount the SG-3081 on a standard DIN rail and can operate in environments with wide temperature range.

Specifications

Current input:

■ Unipolar: 0 ~ 20 mA, 4 ~ 20 mA

Input impedance: 250 Ω
Input bandwidth: 1 kHz

Voltage output:

■ Unipolar: 0 ~ 5 VDC, 0 ~ 10 VDC

Output impedance: < 50 Ω

■ Drive: 10 mA (max.)

Current Output:

■ Current: 0 ~ 20 mA, 4 ~ 20 mA

Current load resistor: 0 ~ 500 Ω (Source)

General

■ Three-way isolation: 1500 VAC

Accuracy: ±0.1 % of full range (typical)

Operation temperature range:-25 °C ~ 75 °C

■ Storage temperature range:-30 °C ~ 85 °C

■ Weight: 95.5 gram

Supply Voltage

■ Input Range: 10 ~ 30 VDC

Consumption: 1.61 W (Voltage Output)

2.10 W (Current Output)

Configuration

The terminal wiring for the SG-3081 is shown in Figure A. Positive power terminals pins 7 and 9 are internally connected, as are negative pins 10 and 12. Power can be connected through the adjacent modules, making wiring much easier. The SG-3081 uses a power input range of $10 \sim 30 \text{ Vpc}$.

Table 1 shows the switch positions used to configure the input and output range.

The I/O configuration switches are located inside the module. And can be accessed by removing the DIN-rail bracket covers by sliding them in the direction shown in Figure B.

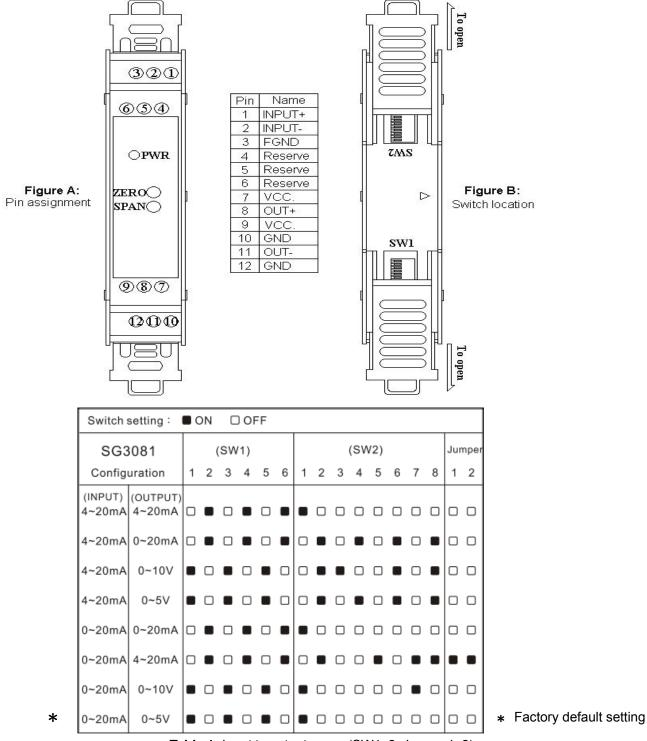
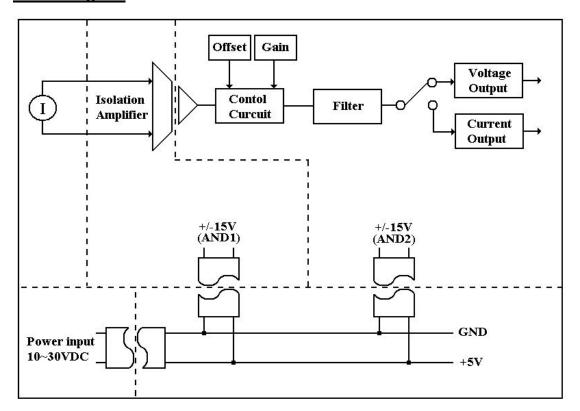
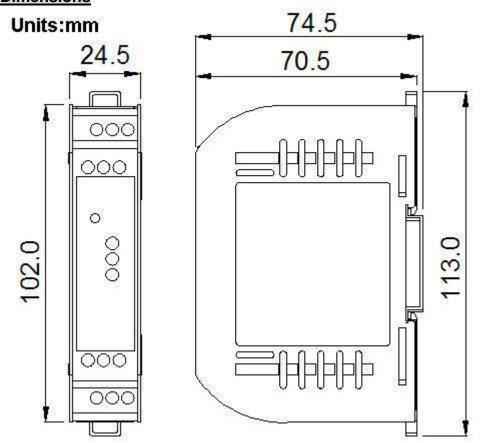


Table 1: Input to output range (SW1, 2, Jumper1, 2)

Block Diagram



Dimensions



Ver1.30 , 12/22/2015 , $\sim 3 \sim$